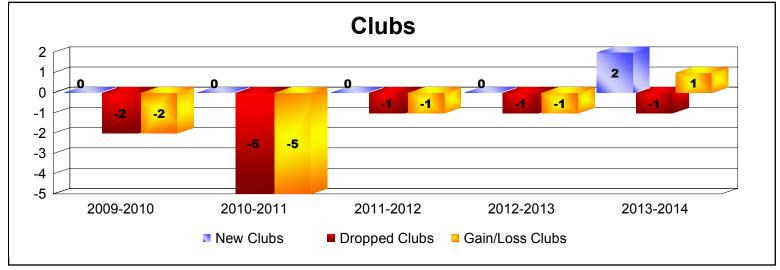
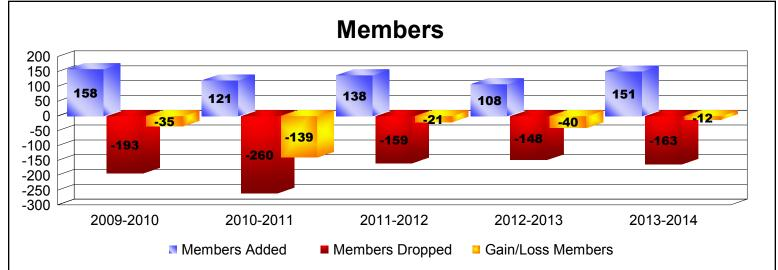
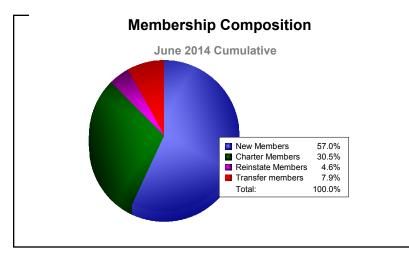
District 11 A2

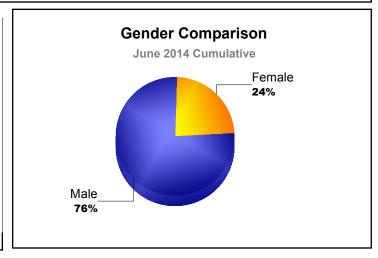
As of June 2014 Cumulative

Year	New Clubs	Dropped Clubs	Gain/ Loss Clubs	New Members	Charter Members	Reinstate Members	Transfer Members	Total Member Added	Total Members Dropped	Gain/ Loss Members
2009-2010	0	-2	-2	141	4	7	6	158	-193	-35
2010-2011	0	-5	-5	106	0	5	10	121	-260	-139
2011-2012	0	-1	-1	107	0	6	25	138	-159	-21
2012-2013	0	-1	-1	93	0	5	10	108	-148	-40
2013-2014	2	-1	1	86	46	7	12	151	-163	-12
Average	0	-2	-2	107	10	6	13	135	-185	-49









MBR0065 Page 1 of 1 9/2/2014 12:28:27PM